# ANNEX B

#### GETTING STARTED WITH SINGAPORE STUDENT LEARNING SPACE Instructions for Students

#### (Setting up a password reset email address)

# SYSTEM REQUIREMENTS

1. The Singapore Student Learning Space (SLS) is accessible through the internet browsers on either Windows PC, Mac, iPad or Android tablets (with screen size larger than 7 inches for good user experience).

# SETTING UP A PASSWORD RESET EMAIL ADDRESS

2. SLS can be accessed from <a href="https://learning.moe.edu.sg">https://learning.moe.edu.sg</a>. Students have been informed of their username and password.






Fig. 1a: Login Page

3. Upon log in, click on 'Edit Profile' at the top right hand corner.

			0
03 February 2020 Hiello What is your main focus today?			EdtProfile (*)
Hello J	what is your	Logiut	
		Find Assignments	a Announcements
Assigned	In Progress	Completed	Arrange your classes using pinst

Fig. 1b: Edit Profile

4. Click on the 'Email Address' tab.



# Fig. 1c: Email Address

5. Key in your email address to set up a password reset email address for your child.

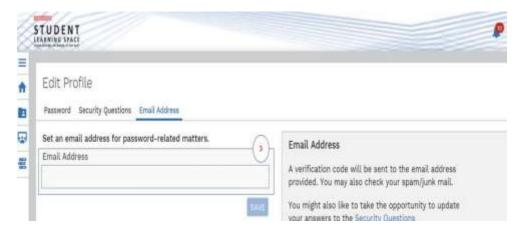


Fig. 1d: Set an email address for password-related matters

#### **PASSWORD RESET**

- 6. If you have forgotten your password, you can reset it via the following methods:
  - a. password reset using password reset link,
  - b. password reset using security questions,
  - c. contact your School-based Helpdesk, or
  - d. contact the SLS Helpdesk.

#### Password Reset using Password Reset Link

- 7. Perform the following steps to reset the password using **Password Reset Link Method**:
  - a. Click the "Forgot Password" link at the login page (refer to Fig. 2a).



Fig. 2a: "Forgot Password" Link

b. You will need to enter your username (refer to Fig. 2b).



Fig. 2b: "Enter Your Username" Field

c. Select "Send a password reset link to your email" and click Submit (refer to Fig. 2c).



Fig. 2c: "Password Reset Link via Email" Method

d. An email with the password reset link will be sent to your email address (refer to Fig. 2d). Click the reset password link in the email to bring you to the **Reset Password** Page. The link is valid for 20 minutes.

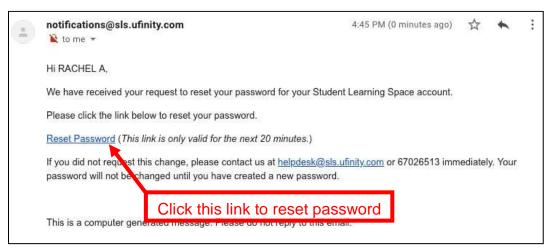


Fig. 2d: "Reset Password" Link

e. In the **Reset Password** page, enter a new password (refer to Fig. 2e). You will need to enter the new password twice to confirm that you have entered it correctly. Then click **Submit**.



# Fig. 2e: "Reset Password" Page

f. If your password was successfully reset, you will be brought to the SLS login page.

# Password Reset Using Security Questions

- 8. Perform the following steps to reset the password by using **Security Questions**:
  - a. Click the "Forgot Password" button at the login page (refer to Fig. 3a).



Fig. 3a: "Forgot Password" Link

b. You will need to enter your username (refer to Fig. 3b).



Fig. 3b: "Enter Your Username" Field

c. Select "Answer the Security Questions" and click Submit (refer to Fig. 3c).



Fig. 3c: "Password Reset Link via Security Questions" Method

d. In the "Security Questions" page, key in the answers to the security questions (refer to Fig. 3d). Please note that the answers are case-sensitive. Click Submit.

Security Questions Please answer the security questions to reset your password.	
What is xxxxxxx xxxxxxx?	
What is xxxxxxx xxxxxxx?	

Fig. 3d: "Security Questions" Page

e. If you have answered the security questions correctly, you will be brought to the **Reset Password** page (refer to Fig. 3e). You will need to enter the new password twice to confirm that you have entered it correctly. Then click **Submit**.

	Reset Password Besuity overfloation is successful, presse key in your new password
8	Anne Parament Conflore Inne Parament
	() ()

Fig. 3e: "Reset Password" Page

- f. If your password was successfully reset, you will be brought to the SLS login page.
- g. If you have answered the questions incorrectly, you will be brought to the Password Reset Unsuccessful page (refer to Fig. 3f). Click on the Retry button to try again. You can attempt this up to <u>10 times</u> before your account is locked for security reasons.

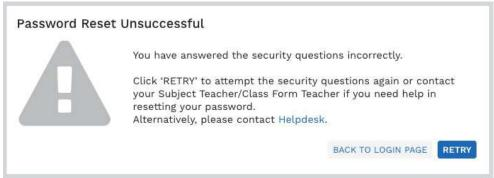


Fig. 3f: "Password Reset Unsuccessful" Page

# **SLS SUPPORT**

# School-based Helpdesk

9. If you are experience any login issues, please contact your child's School-based Helpdesk first. The School-based Helpdesk contact details can be found at <u>go.gov.sg/loginissues</u>.

# SLS Helpdesk

10. Alternatively, you may contact the SLS Helpdesk. You will need to answer the security questions to verify that you are the legitimate account holder.

Email: <u>helpdesk@sls.ufinity.com</u>

SLS Helpdesk Tel: (65) 6702 6513 **Operating Hours** Mondays — Fridays: 9:00 am — 9:00 pm Saturdays: 9:00 am — 3:00 pm \*Closed on Sundays & Public Holidays

## **PROVIDING FEEDBACK**

11. You are encouraged to use the feedback feature in the system to provide your views on the learning resources and your experience with the system. The **Feedback** button can be found at the bottom left of the website (refer to **Fig. 4a**).

ti September 2018 Hello Adeline: What is your n	nain focus today?		Please salect
łasigned	in Programs	Find Assignments Q	Announcements Review Server to be completed
No. 431 ( 4 MT Building The start). There is a the basis of the start of the parameter with start a start Questioner Model of The parameter starts if the parameter	PL-etit-2 ANT Bubble Tea munita Ingele in the second and implement	Po-stri is any Quarticus Matrix - 9 Augusta in in 13 Systems Progenical Responses Automotive Responses Automotive Responses (in it is a string in the	de The Early Notes     U U Daw 2019 11 10 10     Diaw 2019 11 10     Diaw 2019 11 10     Diaw 2019 11     Diaw 2019 10     Diaw 2019     Diaw 2019 10     Diaw 2019     Diaw 2019 10     Diaw 2019 10     Dia
Click here	to access Feedba	ck	andf So (0.4 Antonioustus) (I) The second second second characteristic field So (0.4 Antonioustus) (I) The second second second C (I) Antonioustus) (I) The second second second second (I) The second secon

Fig. 4a: Providing feedback on the learning resources and system

12. Key in your contact details and the nature of your feedback in the **Feedback Form** (refer to **Fig. 4b**) and click "**Send Feedback**".

Feedback Form

⊠ Requester ★		
③ Subject *		
B <i>I</i> <u>U</u> ≔ ≔ <u>A</u> M Go		
Ø		

Help Desk Software by Freshdesk	Send Feedback
Privacy Policy	Ochd i Ceuback
Fig. 4b: Feedback	Form

# FREQUENTLY ASKED QUESTIONS

#### Q1 : I have forgotten my password. What should I do?

Please refer to **paragraphs 6-10** in **Annex A**. You may refer to <u>go.gov.sg/loginissues</u> for all login issues.

#### Q2: I have forgotten my username. What should I do?

The format of your user name is a combination of the first 5 characters of your Name, the last 4 digits and the letter of your NRIC/FIN/BC, e.g. (RACHE1234Z).

In rare cases, two or more students might share the same 10 characters. In such cases, their username may be affixed with a number, e.g. (RACHE1234Z\_01).

If you are still not sure of your username, please approach your teacher.

#### Q3 : My account has been locked. What should I do?

Your account will be locked after **<u>10 consecutive</u>** attempts to log in with an incorrect password.

Please approach your school's SLS administrators to unlock your accounts.

Alternatively, you may call the SLS Helpdesk to unlock your account. You will need to answer the security questions to verify that you are the legitimate account holder. Please refer to paragraph 10 in Annex A for the contact details.

# Q4 : I used the "Password Reset Link Method" but I cannot find my password reset email. What can I do?

If you cannot see the email in your inbox, it may be in the spam or junk email folder. It is also possible that you have not keyed in or verified the email address in SLS.

Note: The URL in the email will expire within 20 minutes. If the URL has expired, go to the login page and select "Forgot Password" to try again.

# Q5: Can I change the security questions?

Students can log in to SLS to change the answers to their security questions. However, the questions are fixed.

#### Q6 : What are the Operating System and Browser Requirements for SLS?

SLS is accessible through internet browsers on either Windows PC, Mac, iPad or Android tablets. For a good user experience, tablets should have a screen size of at least 7 inches. However, a small number of resources may not work on tablets due to missing plugins. Currently, SLS is not fully optimised to display on mobile phones even though users can access the system and resources. The recommended operating systems and browsers are:

Operating System	Browser
Microsoft Windows 7 SP1 and Windows 8.1	<ul> <li>Google Chrome 64 and later</li> </ul>
Microsoft Windows 10	<ul><li>Google Chrome 64 and later</li><li>Microsoft Edge 17 and later</li></ul>
Mac OS X 10.9 and later	<ul><li>Safari 11 and later</li><li>Google Chrome 64 and later</li></ul>
iOS 11 and later	<ul> <li>Safari 11 and later</li> </ul>
Android 5 and later	<ul> <li>Google Chrome 64 and later</li> </ul>
ChromeOS	<ul> <li>Google Chrome 64 and later</li> </ul>